創爲精密材料股份有限公司

AMT PRODUCT STANDARD

Doc No:	AS-09545-00A-4	Doc Rev: 4.0
	SPECIFICATIONS OF ANALOG RESISTIVE	Released:
Title:	TOUCH SCREEN	Sep.14, 2011
	Model Name: 09545-00 Rev: A Size:7.00"	Page. 1 of 7

Analog Touch Screen Specification

Manufacture: Apex Material Technology Corp.

Model Name: 09545-00 Rev: A

1. Mechanical Dimensions and Construction

1.1 General: Analog Resistive touch screen is laminated by ITO PET to ITO glass.

1.2 Mechanical Performance:

1.2.1 Surface hardness: 3H

1.2.2 ITO Glass Thickness: 1.1mm

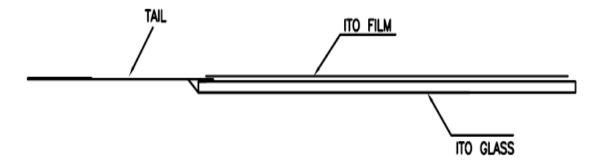
1.2.3 Tail Type: FPC

1.2.4 Surface Finish Type: Anti-glare

1.3 Input Method and Activation Force

Input Method	Average Activation Force
1.6mm dia. Delrin stylus	0.10~0.70N
16mm dia. Silicon "finger"	0.10~0.80N

Touch screen side view:



Remark: This Model is with ANR design.

創爲精密材料股份有限公司

AMT PRODUCT STANDARD

Doc No:	AS-09545-00A-4	Doc Rev: 4.0
Title:	SPECIFICATIONS OF ANALOG RESISTIVE TOUCH SCREEN	Released: Sep.14, 2011
110101	Model Name: 09545-00 Rev: A Size:7.00"	Page. 2 of 7

2. Typical Optical Characteristics

2.1 Visible Light Transmission: $84 \pm 3\%$

2.2 Haze: $9 \pm 3\%$

3. Electrical Specifications

3.1 Operating Voltage: 5.5V or less

3.2 Contact current: 20mA (maximum)

3.3 Circuit close resistance: $X:500\sim1200\Omega$

Y: $150 \sim 550 \Omega$

3.4 Circuit open resistance: $> 10M\Omega$ at 25VDC

3.5 Contact bounce: < 10ms

3.6 Linear Test : <1.5 %

3.7 Capacitance: 100nF(maximum)

3.8 Electrostatic Discharge Protection: (per EN 61000-4-2)

The touch screen withstands of 15KV air discharge and 8KV contact discharge.

4. Linearity

4.1 Linear Test Specification

Direction X: <1.5 %

Direction Y: <1.5 %

4.2 Linearity Test

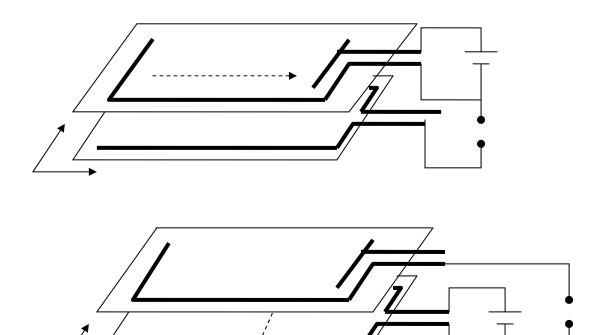
Apply voltage (DC5V) to upper (or lower) electrodes, output voltage Vx (see Fig.4-1) or Vy (see Fig.4-2) on the other electrodes is measured at every regular intervals.

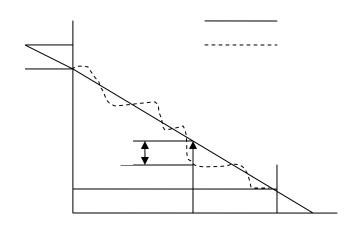
Linearity is the value of max. error voltage (see Fig. 4-3).

Apex Material Technology Corp. 創爲精密材料股份有限公司

PRODUCT STANDARD AMT

Doc No:	AS-09545-00A-4	Doc Rev: 4.0
Title:	SPECIFICATIONS OF ANALOG RESISTIVE TOUCH SCREEN	Released: Sep.14, 2011
	Model Name: 09545-00 Rev: A Size:7.00"	Page. 3 of 7





創爲精密材料股份有限公司

AMT PRODUCT STANDARD

Doc No:	AS-09545-00A-4	Doc Rev: 4.0
	SPECIFICATIONS OF ANALOG RESISTIVE	Released:
Title:	TOUCH SCREEN	Sep.14, 2011
	Model Name: 09545-00 Rev: A Size:7.00"	Page. 4 of 7

5. Environment Specification

5.1 Operating Temperature -30° C $\sim +70^{\circ}$ C 5.2 Storage Temperature -40° C $\sim +80^{\circ}$ C

5.3 Humidity if temp. $\geq 20^{\circ}$ C, See Fig. 5 below

if temp. < 20° C, humidity less than 90% RH

All relative humidity is Non-condensing

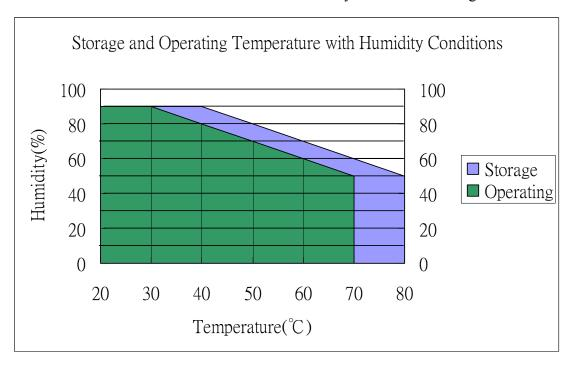


Fig.5 Storage and Operating Temperature with Humidity Conditions

6. Reliability Test

6.1 Exposure to high temperature

Touch panel is put into a test machine at the condition of 80° C for 288 hours. Then it is left at the room temperature for 24 hours or more. The measurement must satisfy the following:

- Circuit close resistance: as Sec. 3.3- Circuit open resistance: as Sec. 3.4

- Contact bounce: as Sec. 3.5 - Linearity test: as Sec. 3.6

創爲精密材料股份有限公司

AMT PRODUCT STANDARD

Doc No:	AS-09545-00A-4	Doc Rev: 4.0
	SPECIFICATIONS OF ANALOG RESISTIVE	Released:
Title:	TOUCH SCREEN	Sep.14, 2011
	Model Name: 09545-00 Rev: A Size:7.00"	Page. 5 of 7

6.2 Exposure to low temperature

Touch panel is put into a test machine at the condition of -40°C for 288 hours. Then it is left at the room temperature for 24 hours or more. The measurement must satisfy the following:

- Circuit close resistance: as Sec. 3.3

- Circuit open resistance: as Sec. 3.4

- Contact bounce: as Sec. 3.5

- Linearity test: as Sec. 3.6

6.3 Exposure to constant temperature and humidity

Touch panel is put into a test machine at the condition of 60°C, 90%RH for 120 hours. Then it is left at the room temperature for 24 hours or more. The measurement must satisfy the following:

- Circuit close resistance: as Sec. 3.3

- Circuit open resistance: as Sec. 3.4

- Contact bounce: as Sec. 3.5

- Linearity test: as Sec. 3.6

6.4 Thermal Shock

Touch panel is put into a test machine at the condition of -40° C for 30 minutes, and then 80° C for 30 minutes. The process is repeated by 10 cycles. Then it is left at the room temperature for 24 hours or more. The measurement must satisfy the following:

- Circuit close resistance: as Sec. 3.3

- Circuit open resistance: as Sec. 3.4

- Contact bounce: as Sec. 3.5

- Linearity test: as Sec. 3.6

7. Durability test:

7.1 Finger touches

Touch panel is hit 10 millions times with a silicone rubber of R8 finger(see Fig.7-1), hitting rate is by 250g at 2 times per second. The measurement must satisfy the following:

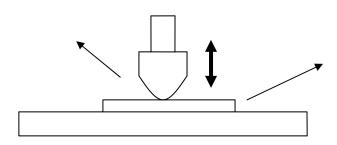
創爲精密材料股份有限公司

AMT PRODUCT STANDARD

Doc No:	AS-09545-00A-4	Doc Rev: 4.0
	SPECIFICATIONS OF ANALOG RESISTIVE	Released:
Title:	TOUCH SCREEN	Sep.14, 2011
	Model Name: 09545-00 Rev: A Size:7.00"	Page. 6 of 7

- Circuit close resistance: as Sec. 3.3- Circuit open resistance: as Sec. 3.4

- Contact bounce: as Sec. 3.5 -Linearity test: as Sec. 3.6

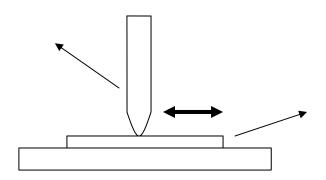


7.2 Stylus writing

Touch panel is drawn by R0.8 Derlin stylus pen, at 250g forces, repeat one inch by 200K times(see Fig.7-2). The measurement must satisfy the following:

- Circuit close resistance: as Sec. 3.3- Circuit open resistance: as Sec. 3.4

Contact bounce: as Sec. 3.5Linearity test: as Sec. 3.6



創爲精密材料股份有限公司

AMT PRODUCT STANDARD

Doc No:	AS-09545-00A-4	Doc Rev: 4.0
	SPECIFICATIONS OF ANALOG RESISTIVE	Released:
Title:	TOUCH SCREEN	Sep.14, 2011
	Model Name: 09545-00 Rev: A Size:7.00"	Page. 7 of 7

8. Optical Performance

- 8.1 Optical inspection method and optical defect standards refer to AMT document. A001updated version; "Touch Screen Optical Quality Standard."
- 8.2 Outside to Viewing Area: any optical defected in this area need to be ignored if no effected to touch screen function.

9. Others

- 9.1 Always store the touch screen in its original shipping container under normal conditions(20~25°C ≤65%RH)
- 9.2 This Model is RoHS compliant.